Introduction

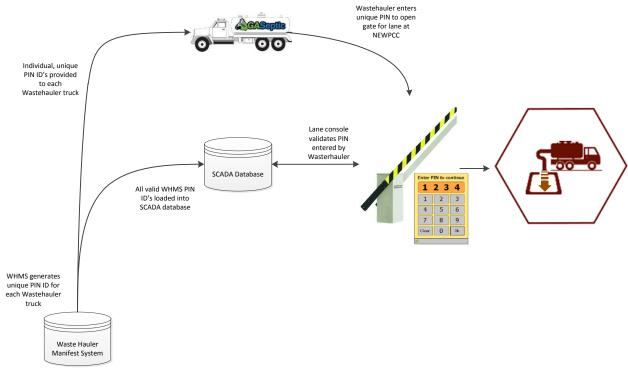
For each program, two visual representations are provided to demonstrate the business and system boundaries of each IWS program. The target audiences of the diagrams are all stakeholders of interest in the system.

The business context diagram represents a high-level overview of the "business" in simple business context terms. The main purpose of the Business Context is to identify all key actors, work activities and interactions between internal and external actors.

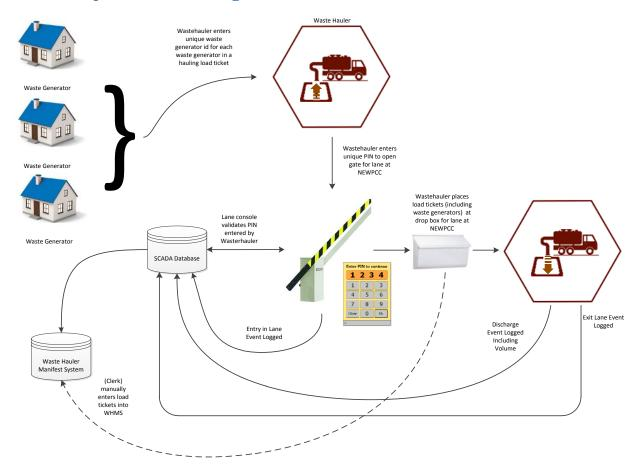
The System Context diagram represents a high-level overview of the "system" in simple business context terms. For this reason, it is intentionally void of specific technology representation. The main purpose of the System Context is to identify all key interfaces and interactions between the "Main System" and related systems and/or users.

Liquid Waste Hauler Program

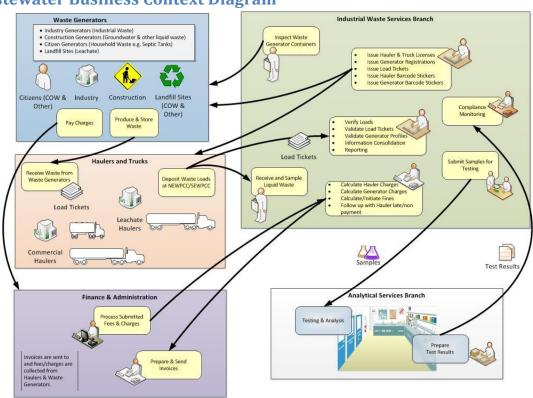
Waste Hauler PIN Load System Context Diagram



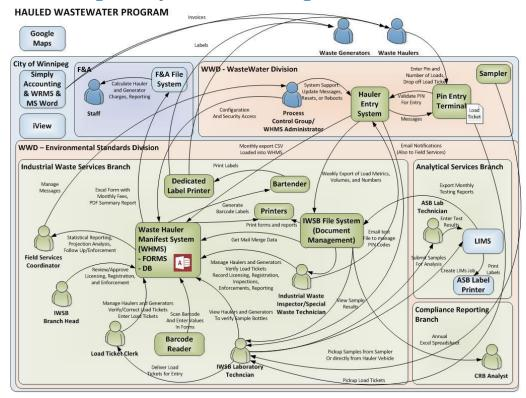
Waste Hauler Disposal Context Diagram



Hauled Wastewater Business Context Diagram

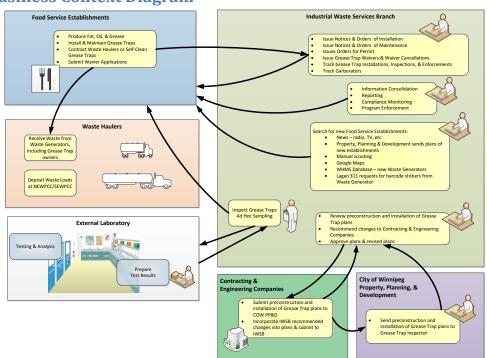


Hauled Wastewater Program - System Context Diagram

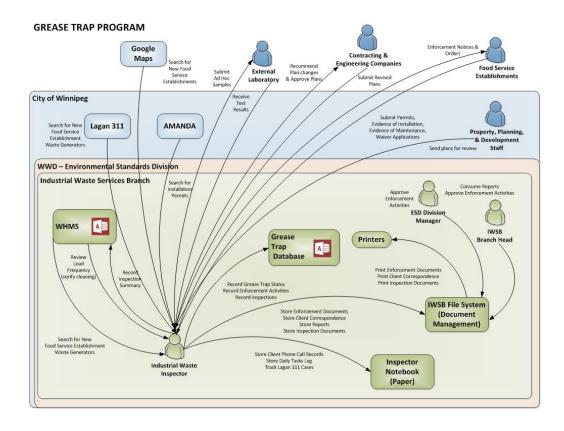


Grease Trap Program

Grease Trap Business Context Diagram

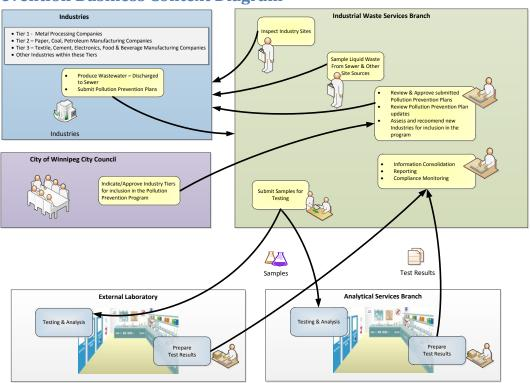


Grease Trap Program - System Context Diagram

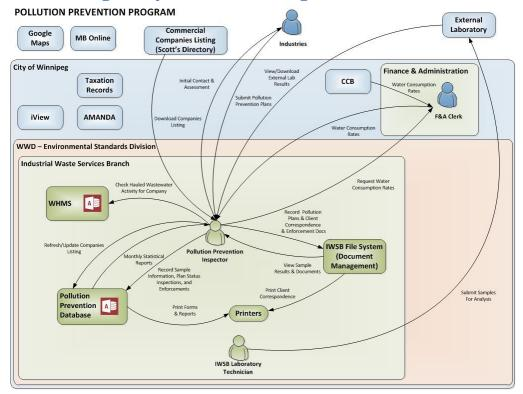


Pollution Prevention Program

Pollution Prevention Business Context Diagram

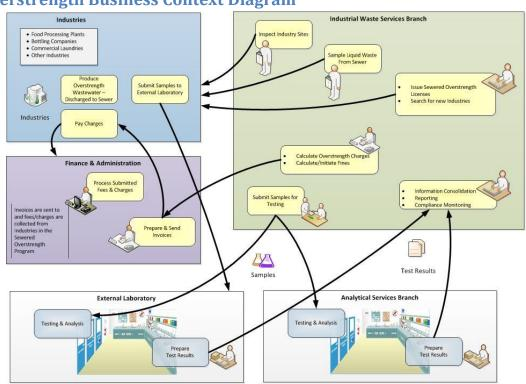


Pollution Prevention Program System Context Diagram

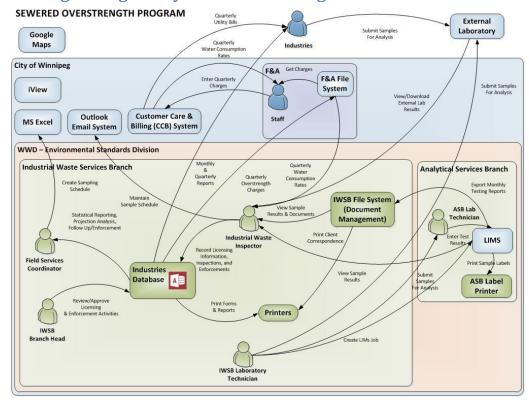


Sewered Overstrength Program

Sewered Overstrength Business Context Diagram

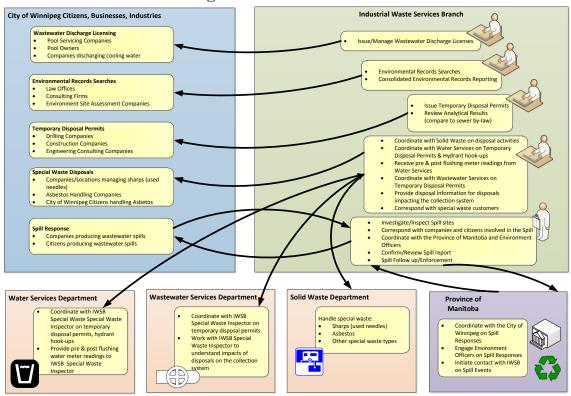


Sewered Overstrength Program System Context Diagram

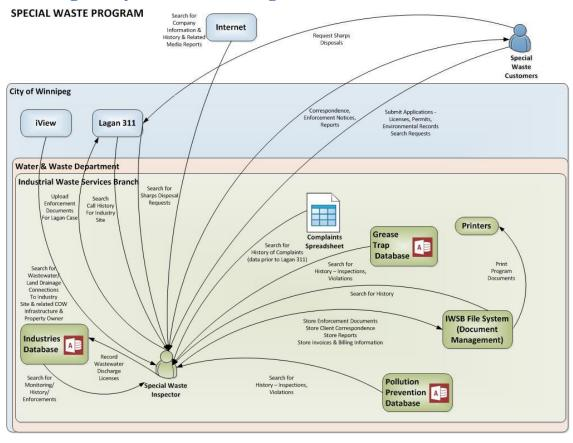


Special Waste Program

Special Waste Business Context Diagram



Special Waste Program System Context Diagram



IWS Program-Function Matrix

The following matrix represents a cross reference between high level business functions required to support the IWS programs.

		Haved Westewater Pollution Prevention Co					
		auled	Nasi were	d Ove diutio	n ^{Pre} ecial	Waste Grease Tr	
Administration	Licensing	• Arc	ς _ε	0	<u>ح</u> رب	0	
Administration	Registration/Tracking	•	0	•	0	•	
	Waivers	0	0	0	0	•	
	Permits	0	0	0	•	0	
	Suspensions	•	•	0	•	0	
	Billing/Invoicing	•	•	0	•	0	
	Load Disposals	•	0	0	0	0	
Customer Management	Client PIN Management	•	0	0	0	0	
	Contact Management	•	•	•	•	•	
	Client Correspondence	•	•	•	•	•	
Compliance Monitoring	Sample Scheduling	0	•	•	0	0	
	Sample Collection	•	•	•	•	•	
	Sample Submission - Internal	•	•	•	0	0	
	Sample Submission - External	•	•	•	•	•	
	Inspections	•	•	•	•	•	
	Action Plan Management	0	0	•	0	0	
Reporting	Internal Reporting	•	•	•	•	•	
	External Reporting	•	0	0	0	0	
	Cost Recovery	•	•	0	•	0	

IWS Program-Revenue Matrix

The following matrix represents a cross reference between IWS revenue sources required and IWS programs.

	lauled	yestewater Sewered	Overstrength Pollution	Prevention	ntrol Uste Grease
License Fee	•	•	Ò	•	O
License Renewal Fee	•	•	0	•	0
Late Renewal Fee	•	•	0	•	0
Permit Fee	0	0	0	•	0
Hauled Wastewater Disposal Fee	•	0	0	0	0
Non-Household Waste Fee	•	0	0	0	•
Private Leachate Fee	•	0	0	0	0
Well Water Discharge Fee	0	0	0	•	0
Overstrength Fee	0	•	0	0	0
Records Search Fee	0	0	0	•	0
Non-Compliance Fines	•	•	•	•	•
Remedial Action Charges	•	•	•	•	•